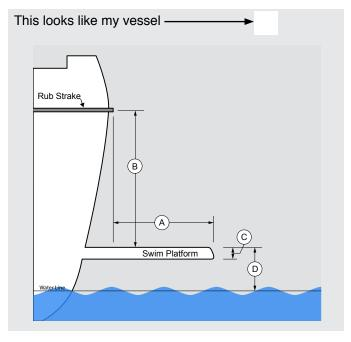
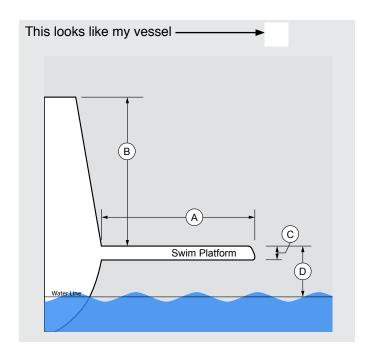
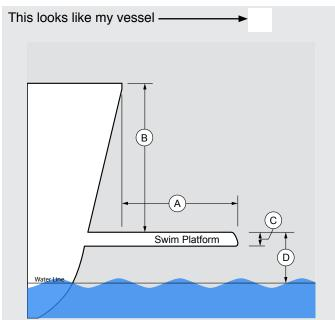


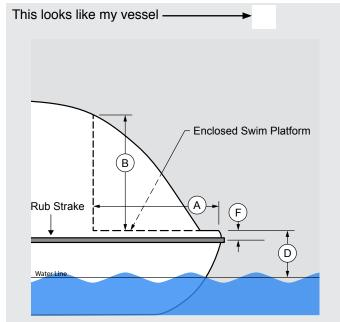
Davit System Order Form

CT	VESSEL OWNER		
CONTACT	NAME		
	CITY		STATE/PROVINCE
	PHONE	EMAIL	
	SEA WISE REPRESENTATIVE NAME		
	CITY		STATE/PROVINCE
	PHONE	EMAIL	
DAVIT	Manual Hydraulic POST/TO	DWER Port Starboard Removable	e LATCH BARS Removable
MAIN VESSEL	MAKE		YEAR
	MODEL		
	SWIM PLATFORM Fiberglass Wood Enclosed Slatted		
DINGHY	MAKE		YEAR
	MODEL		
	MOTOR MAKE	YEA	AR HORSEPOWER
	2-stroke 4-stroke	Pull Electric Short Long Start Start Shaft Shaft	Manual Power Trim Trim

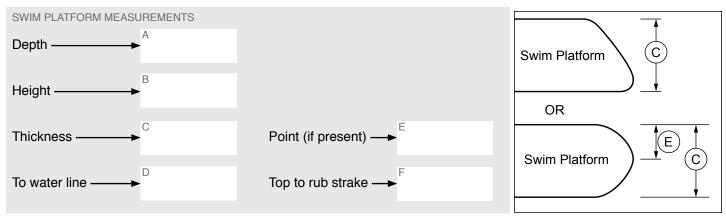




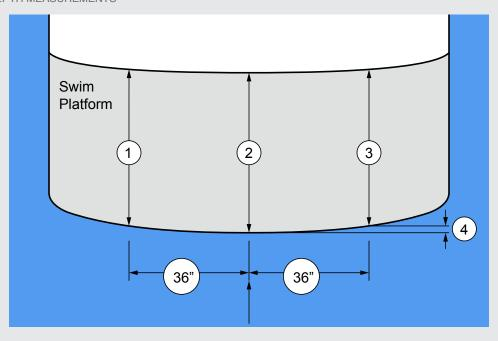


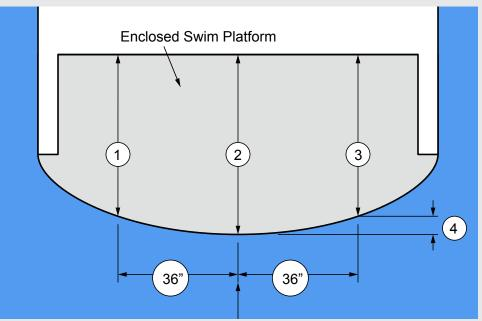


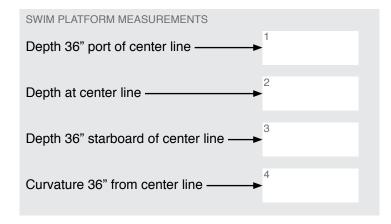
If your swim platform has a pointed edge, please measure the distance from the point to the top of the platform: see detail E in diagram below.



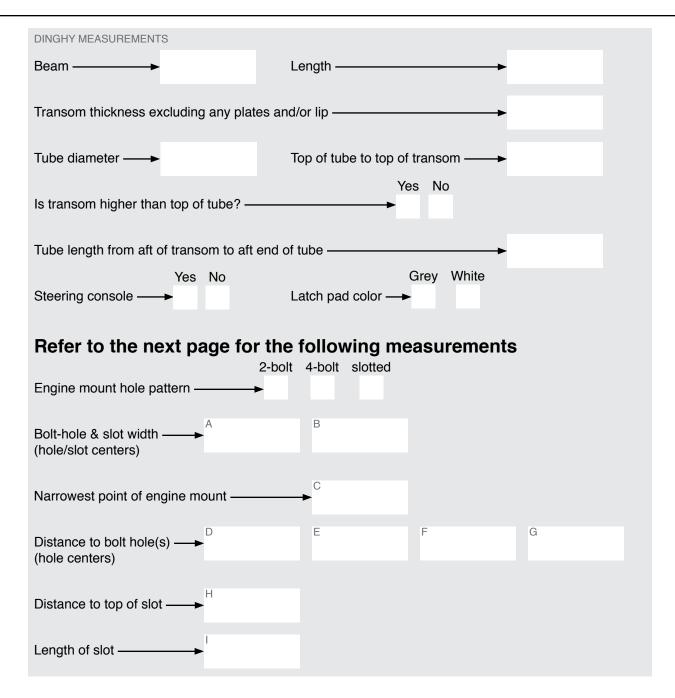
SWIM PLATFORM DEPTH MEASUREMENTS







Please sketch any doors, lockers, ladders, and other fixtures on the transom and swim platform (with measurements) on appropriate diagram above.



Please submit this form either by fax or email. Contact us if you require assistance completing the form.





Phone: 604-946-0551 604-946-6665 Fax: Toll Free: 1-866-732-9473

Email: stuart@seawisemarine.com


Note: Sea Wise Marine is not responsible for any costs incurred due to incorrect or missing information.


My dinghy motor has 2-bolt pattern-





My dinghy motor has 4-bolt pattern-





My dinghy motor has slot pattern-

