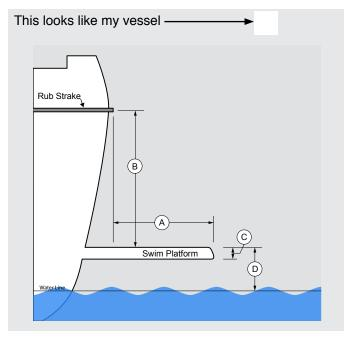
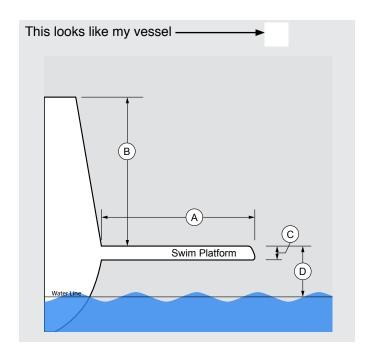
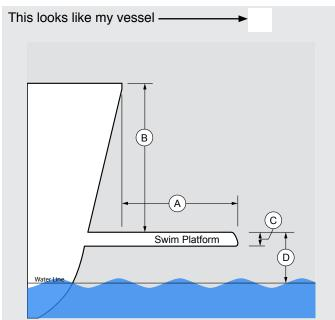
Davit System Order Form

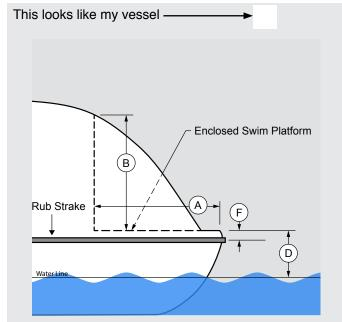


VESSEL OWNER NAME **ADDRESS** CITY STATE/PROVINCE ZIP/POST CODE **PHONE EMAIL** SEA WISE REPRESENTATIVE NAME CITY STATE/PROVINCE ZIP/POST CODE **PHONE EMAIL** POST/TOWER LATCH BARS Manual Hydraulic Port Starboard Removable Removable MAIN VESSEL | MAKE YEAR MODEL SWIM PLATFORM Fiberglass Wood **Enclosed Slatted BEAM AT TRANSOM** MAKE YEAR MODEL **MOTOR** YEAR MAKE **HORSEPOWER** Short Long Shaft Shaft Manual Power Pull Electric 2-stroke 4-stroke Start Start Trim Trim

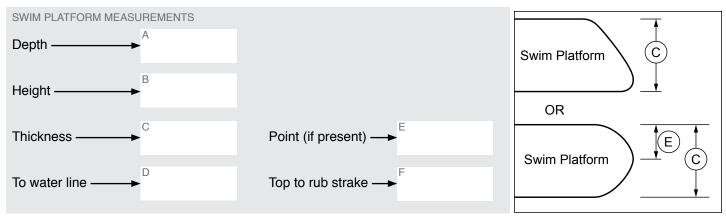




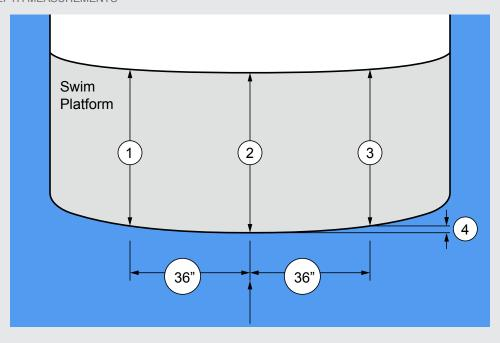


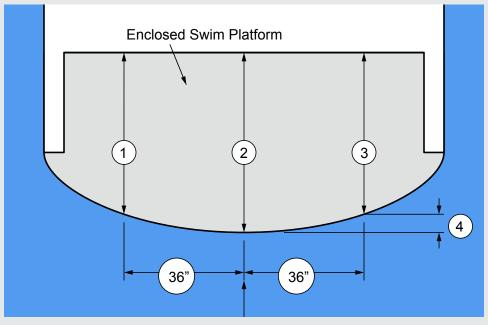


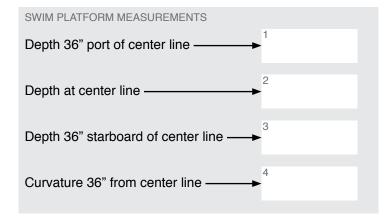
If your swim platform has a pointed edge, please measure the distance from the point to the top of the platform: see detail E in diagram below.



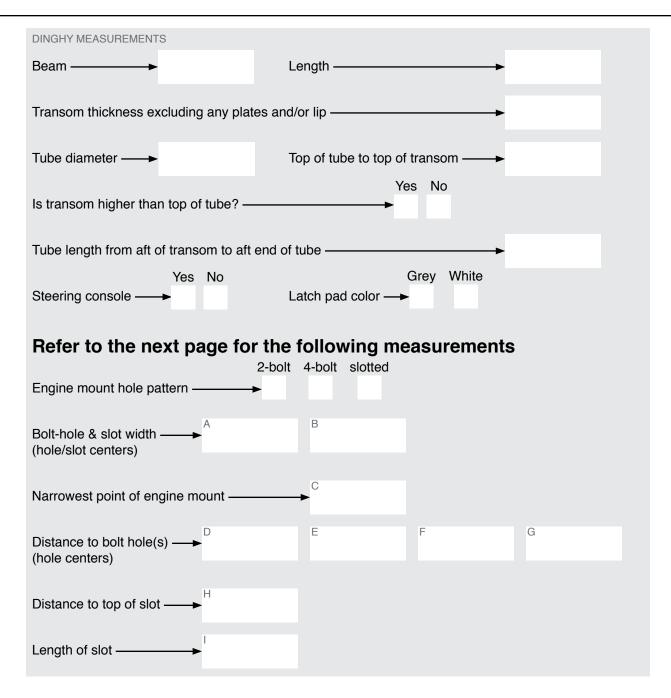
SWIM PLATFORM DEPTH MEASUREMENTS







Please sketch any doors, lockers, ladders, and other fixtures on the transom and swim platform (with measurements) on appropriate diagram above.



Please submit this form either by fax or email. Contact us if you require assistance completing the form.




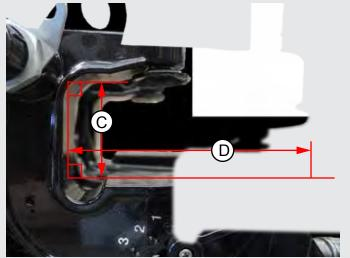
Phone: 604-946-0551 604-946-6665 Fax: Toll Free: 1-866-732-9473

Email: stuart@seawisemarine.com


Note: Sea Wise Marine is not responsible for any costs incurred due to incorrect or missing information.

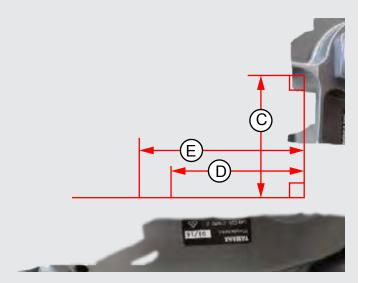
My dinghy motor has 2-bolt pattern-





My dinghy motor has 4-bolt pattern-





My dinghy motor has slot pattern-

